HUYETT.COM • 785-392-3017

BOX 232 • MINNEAPOLIS, KS • 67467

.594" (19/32)

1/8" to 3/16"

.125" (1/8)

SALES@HUYETT.COM • FAX 785-392-2845

BRIDGE - IMPERIAL

DESCRI Bridge pins ar	re simple and e	extremely versa	atile wire form	ns used as	HOW TO IDENTIFY 1. Verify bridge pin shaped wire form.				
	king devices. They are reusable and cost effective. Commonly d on clevis pins and shafts.				 Measure wire diameter (K). Measure length (A). Find the part in the chart below. Or: Compare to part silhouette in chart below. 				
			B BELOW FOR				— A —		
		ERIAL/FIN	NIGH E, ZINC CLE	AR					
3PP 3P5 3P56 3Pt	= MB S = 302/3 = 316 S	PRING WIR 304 STAINL TAINLESS S PRING WIR	E, PLAIN* ESS STEEL, ITEEL, PLAI E, ZINC YEL	, PLAIN IN		DITIONAL BE AVAIL	GIZES AND ABLE UPC	D FINISHES	
3PP 3P5 3P56 3Pt	= MB S = 302/3 = 316 S = MB S	PRING WIR 304 STAINL TAINLESS S PRING WIR	E, PLAIN* ESS STEEL, ITEEL, PLAI E, ZINC YEL	, PLAIN IN	ADI	BE AVAIL	GIZES AND ABLE UPC	FINISHES	R
3PP 3P5 3P56 3Pt	= MB 6 = 302/3 = 316 6 = MB 6 combinations ma	PRING WIR 304 STAINL TAINLESS S PRING WIR	E, PLAIN* ESS STEEL, ITEEL, PLAI E, ZINC YEL	, PLAIN IN	ADI R PREFIX-231	PREFIX-2101	BIZES AND ABLE UPC	PREFIX-226	PREFIX-112
3PP 3P6 3P66 3P7 Material/finish o	= MB 6 = 302/3 = 316 6 = MB 6 combinations ma	PRING WIRE 304 STAINLE TAINLESS S PRING WIRE y not be availab	E, PLAIN* ESS STEEL, PTEEL, PLAI E, ZINC YEL le in all sizes.	, PLAIN IN LOW	R	BE AVAIL		REQUES	R
3PP 3P6 3P66 3P7 Material/finish o	= MB 6 = 302/3 = 316 6 = MB 6 combinations ma	PRING WIRE 304 STAINLESS S PRING WIRE y not be availab	E, PLAIN* ESS STEEL, PTEEL, PLAI E, ZINC YEL le in all sizes.	PLAIN N LOW R PREFIX-165	PREFIX-231	PREFIX-2101	ABLE UPC	PREFIX-226	PREFIX-112
APP APS Aterial/finish of ITEM # (K) WIRE DIA.	= MB 6 = 302/3 = 316 6 = MB 6 combinations ma	PRING WIRE 304 STAINLESS S PRING WIRE y not be availab PREFIX-131 .026"	E, PLAIN* ESS STEEL, DTEEL, PLAI E, ZINC YEL le in all sizes.	PLAIN N LOW PREFIX-165 .028"	PREFIX-231 .028"	BE AVAIL. PREFIX-2101 .030"	ABLE UPC	PREFIX-226	PREFIX-112 .032"
ITEM # (K) WIRE DIA. (A) LENGTH	= MB 6 = 302/3 = 316 6 = MB 6 combinations ma	PRING WIRE 304 STAINLESS S PRING WIRE y not be availab PREFIX-131 .026"	E, PLAIN* ESS STEEL, DTEEL, PLAI E, ZINC YEL le in all sizes.	PLAIN N LOW PREFIX-165 .028"	PREFIX-231 .028 " .600 "	BE AVAIL. PREFIX-2101 .030" .594" (19/32)	ABLE UPC	PREFIX-226 .032" .438" (7/16)	PREFIX-112 .032" .563" (9/16)
ITEM # (K) WIRE DIA. (A) LENGTH EYE DIA.	= MB 6 = 302/3 = 316 6 = MB 6 combinations ma	PRING WIRE 304 STAINLESS S PRING WIRE y not be availab PREFIX-131 .026" .469" (15/32) -	E, PLAIN* ESS STEEL, DTEEL, PLAI E, ZINC YEL le in all sizes. PREFIX-121 .026" .484" (31/64) -	PLAIN N LOW PREFIX-165 .028" .484" (31/64) -	PREFIX-231 .028" .600" .094" (3/32)	BE AVAIL. PREFIX-2101 .030" .594" (19/32) .179"	ABLE UPC PREFIX-145 .032" .359" (23/64) -	PREFIX-226 .032" .438" (7/16) .078" (5/64)	PREFIX-112 .032" .563" (9/16) -
ITEM # (K) WIRE DIA. (A) LENGTH EYE DIA.	= MB \$ = 302/3 = 316 \$ = MB \$ combinations ma PREFIX-141 .026" .344" (11/32) - 3/64" PREFIX-123	PRING WIRE 304 STAINLESS S PRING WIRE y not be availab PREFIX-131 .026" .469" (15/32) -	E, PLAIN* ESS STEEL, DTEEL, PLAI E, ZINC YEL le in all sizes. PREFIX-121 .026" .484" (31/64) -	PLAIN N LOW PREFIX-165 .028" .484" (31/64) -	PREFIX-231 .028" .600" .094" (3/32)	BE AVAIL. PREFIX-2101 .030" .594" (19/32) .179"	ABLE UPC PREFIX-145 .032" .359" (23/64) -	PREFIX-226 .032" .438" (7/16) .078" (5/64)	PREFIX-112 .032" .563" (9/16) -

(A) LENGTH .438" (7/16) .625" (5/8) 1.000" (1) .438" (7/16) 1.000" (1) .578" (37/64) .578" (37/64) .938" (15/16) EYE DIA. .080" .258" .250" (1/4) _ _ _ _ _ FITS SHAFT 1/16" 1/16" to 1/8" 3/16" to 1/4" 3/16" to 1/4" 9/64" 5/64" 3/32" 3/32" Images are approximate actual size.

Prices, materials, dimensions, tolerances, designs, and grades subject to change without notice. © 2015 G.L. Huyett *Limited warranty for surface finish: 30 days from date of shipment. See page 8 for details.

FOR DETAILED SPECIFICATIONS AND TOLERANCES, VISIT HUYETT.COM.											
ages are appr	ages are approximate actual size.										
FITS SHAFT	11/64"	3/8" to 1/2"	5/16" to 3/8"	1/4" to 3/8"	7/32"	3/8" to 1/2"	1/4"	5/16" to			
EYE DIA.	-	.625" <mark>(5/8)</mark>	.360"	.250" <mark>(1/4)</mark>	-	.375" <mark>(3/8)</mark>	-	.375" <mark>(3</mark> /			
(A) LENGTH	1.219" <mark>(1-7/32)</mark>	1.875" <mark>(1-7/8)</mark>	1.438" <mark>(1-7/16)</mark>	1.188" <mark>(1-3/16)</mark>	1.563" <mark>(1-9/16)</mark>	1.563" <mark>(1-9/16)</mark>	1.875" (1-7/8)	1.625" (
K) WIRE DIA.	.072"	.072"	.073"	.080"	.080"	.080"	.080"	.091"			

	R		R	R	R	R	P	R
ITEM #	PREFIX-189	PREFIX-239	PREFIX-2104	PREFIX-213	PREFIX-186	PREFIX-217	PREFIX-164	PREFIX-0005
(K) WIRE DIA.	.072"	.072"	.073"	.080"	.080"	.080"	.080"	.091"
(A) LENGTH	1.219" (1-7/32)	1.875" <mark>(1-7/8)</mark>	1.438" (1-7/16)	1.188" (1-3/16)	1.563" (1-9/16)	1.563" (1-9/16)	1.875" (1-7/8)	1.625" (1-5/8)
EYE DIA.	-	.625" <mark>(5/8)</mark>	.360"	.250" (1/4)	-	.375" <mark>(3/8)</mark>	-	.375" <mark>(3/8)</mark>
FITS SHAFT	11/64"	3/8" to 1/2"	5/16" to 3/8"	1/4" to 3/8"	7/32"	3/8" to 1/2"	1/4"	5/16" to 1/2"

	R				ß	R		R
ITEM #	PREFIX-2103	PREFIX-222	PREFIX-114	PREFIX-218	PREFIX-179	PREFIX-225	PREFIX-118	PREFIX-0004
(K) WIRE DIA.	.059"	.062" (1/16)	.062" (1/16)	.062" (1/16)	.072"	.072"	.072"	.072"
(A) LENGTH	1.125" (1-1/8)	1.313" (1-5/16)	1.547" (1-35/64)	1.563" (1-9/16)	.938" (15/16)	1.094" (1-3/32)	1.125" (1-1/8)	1.188" (1-3/16)
EYE DIA.	.253"	.313" (5/16)	-	.375" <mark>(3/8)</mark>	-	.141" (9/64)	-	.249"
FITS SHAFT	1/4" to 5/16"	1/4" to 1/2"	7/32"	3/8" to 1/2"	5/32"	5/16" to 3/8"	7/64"	1/4" to 3/8"

		R	R	ß	R	R	R	R	R
ITEM #	PREFIX-224	PREFIX-148	PREFIX-119	PREFIX-236	PREFIX-178	PREFIX-237	PREFIX-120	PREFIX-0002	PREFIX-127
(K) WIRE DIA.	.047" (3/64)	.051"	.051"	.054"	.054"	.054"	.054"	.054"	.054"
(A) LENGTH	1.563" (1-9/16)	.750" <mark>(3/4)</mark>	1.250" (1-1/4)	.750" <mark>(3/4)</mark>	.766" <mark>(49/64)</mark>	.875" (<mark>7/8</mark>)	.906" (29/32)	.969" (31/32)	1.125" (1-1/8)
EYE DIA.	.313" <mark>(5/16)</mark>	-	-	.125" (1/8)	-	.141" (9/64)	_	.243"	-
FITS SHAFT	1/4" to 3/8"	-	7/64"	3/16" to 1/4"	3/32"	1/4" to 3/8"	9/64 "	3/16" to 1/4"	9/64"

BRIDGE - IMPERIAL



HUYETT.COM • 785-392-3017

HITCH PIN CI

107

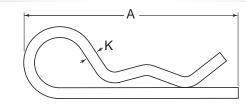
HUYETT.COM • 785-392-3017

BOX 232 • MINNEAPOLIS, KS • 67467

SALES@HUYETT.COM • FAX 785-392-2845

BRIDGE - IMPERIAL

PREFIX		MATERIAL/FINISH
BP	=	MB SPRING WIRE, ZINC CLEAR
BPP	=	MB SPRING WIRE, PLAIN*
BPS	=	302/304 STAINLESS STEEL, PLAIN
BPS6	=	316 STAINLESS STEEL, PLAIN
BPY	=	MB SPRING WIRE, ZINC YELLOW
Matorial/fini	ch combi	nations may not be available in all sizes



Material/finish combinations may not be available in all sizes.

				R	R		
ITEM #	PREFIX-0006	PREFIX-156	PREFIX-2105	PREFIX-233	PREFIX-203	PREFIX-228	PREFIX-207
(K) WIRE DIA.	.091"	.091"	.092"	.094" <mark>(3/32)</mark>	.094" <mark>(3/32)</mark>	.094" <mark>(3/32)</mark>	.094" (3/32)
(A) LENGTH	2.000" <mark>(2)</mark>	2.250" (2-1/4)	1.875" (1-7/8)	1.125" (1-1/8)	1.625" (1-5/8)	2.000" (2)	2.313" <mark>(2-5/16)</mark>
EYE DIA.	.670"	-	.700"	.250" (1/4)	.375" <mark>(3/8)</mark>	.625" <mark>(5/8)</mark>	.625" <mark>(5/8)</mark>
FITS SHAFT	3/8" to 1/2"	5/16"	3/8" to 7/16"	1/4" to 1/2"	1/4" to 1/2"	1/4" to 1/2"	1/4" to 5/8"

ITEM #	PREFIX-214	PREFIX-230	PREFIX-138	PREFIX-134	PREFIX-143	PREFIX-0008
(K) WIRE DIA.	.094" <mark>(3/32)</mark>	.105"	.120"	.120"	.120"	.120"
(A) LENGTH	2.500" <mark>(2-1/2)</mark>	1.250" <mark>(1-1/4)</mark>	1.719" (1-23/32)	1.813" (1-13/16)	2.000" (2)	2.375" <mark>(2-3/8)</mark>
EYE DIA.	.563" <mark>(9/16)</mark>	.125" <mark>(1/8)</mark>	-	-	-	.547" <mark>(35/64)</mark>
FITS SHAFT	3/8" to 3/4"	5/16" to 3/8"	9/32"	1/8"	9/32"	1/2" to 9/16"

Images are approximate actual size.

FOR DETAILED SPECIFICATIONS AND TOLERANCES, VISIT HUYETT.COM. Prices, materials, dimensions, tolerances, designs, and grades subject to change without notice. © 2015 G.L. Huyett *Limited warranty for surface finish: 30 days from date of shipment. See page 8 for details.

ITEM #	PREFIX-227	PREFIX-211	PREFIX-157	PREFIX-238	PREFIX-202	PREFIX-139
(K) WIRE DIA.	.125" <mark>(1/8)</mark>	.125" (1/8)	.125" (1/8)	.125" (1/8)	.125" (1/8)	.125" <mark>(1/8)</mark>
(A) LENGTH	2.500" (2-1/2)	2.563" (2-9/16)	2.750" (2-3/4)	2.875" (2-7/8)	3.125" (3-1/8)	3.250" (3-1/4)
EYE DIA.	.625" <mark>(5/8)</mark>	.563" <mark>(9/16)</mark>	-	.625" <mark>(5/8)</mark>	1.000" (1)	-
FITS SHAFT	5/8" to 7/8"	7/16" to 3/4"	13/32"	3/4" to 1-1/8"	3/4" to 1-1/8"	13/32"

2022

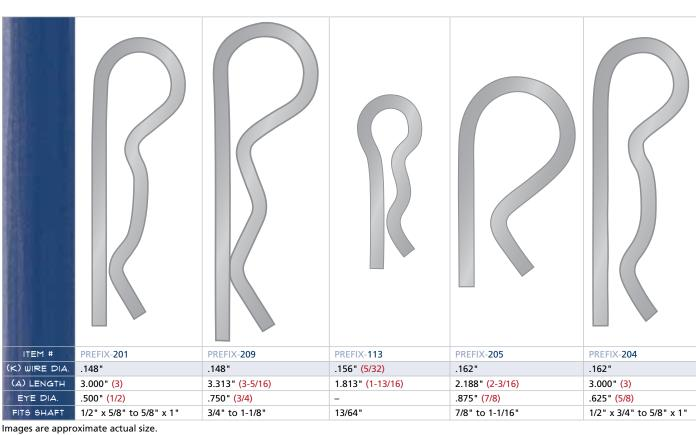
ITEM #	PREFIX-2106	PREFIX-135	PREFIX-140	PREFIX-215	PREFIX-216
(K) WIRE DIA.	.120"	.120"	.120"	.125" <mark>(1/8)</mark>	.125" (1/8)
(A) LENGTH	2.375" <mark>(2-3/8)</mark>	2.781" (2-25/32)	3.250" <mark>(3-1/4)</mark>	1.563" (1-9/16)	1.938" (1-15/16)
EYE DIA.	.702"	-	-	.500" <mark>(1/2)</mark>	.438" (7/16)
FITS SHAFT	1/2" to 5/8"	5/16"	13/32"	1/2" to 3/4"	1/2" to 3/4"

BRIDGE - IMPERIAL

HUYETT.COM • 785-392-3017



HITCH PIN CLIPS



ITEM #	PREFIX-2107	PREFIX-0010	PREFIX-124	PREFIX-129	PREFIX-173	PREFIX-210
K) WIRE DIA.	.148"	.148"	.148"	.148"	.148"	.148"
(A) LENGTH	2.563" <mark>(2-9/16)</mark>	2.750" <mark>(2-3/4)</mark>	2.813" (2-13/16)	2.813" <mark>(2-13/16)</mark>	2.813" <mark>(2-13/16)</mark>	2.938" <mark>(2-15/16)</mark>
EYE DIA.	.885"	.733"	-	-	-	.845"
FITS SHAFT	5/8" to 3/4"	5/8" to 7/8"	3/8"	27/64"	9/16"	5/8" to 1"

BRIDGE - IMPERIAL

HUYETT.COM • 785-392-3017

HITCH PIN CLIPS

BOX 232 • MINNEAPOLIS, KS • 67467 SALES@HUYETT.COM • FAX 785-392-2845



HUYETT.COM • 785-392-3017

BRIDGE - IMPERIAL

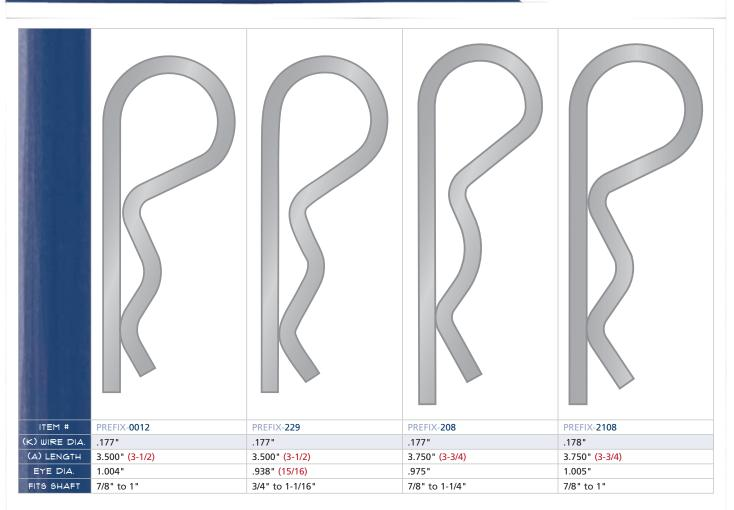
PREFIX	MATERIAL/FINIS		Δ	. 1
				`
	MB SPRING WIRE,		K	
	MB SPRING WIRE, I			\land
	 302/304 STAINLES 316 STAINLESS STE 			
	 316 STAINLESS STE MB SPRING WIRE, 1 			
Material/finish co	ombinations may not be available in	n all sizes.		
ITEM #	PREFIX-212	PREFIX-137	PREFIX-154	PREFIX-206
(K) WIRE DIA.	.162"	.177"	.177"	.177"
(A) LENGTH	3.438" <mark>(3-7/16)</mark>	2.609" (2-39/64)	2.766" (2-49/64)	3.250" (3-1/4)
EYE DIA.	.875" <mark>(7/8)</mark>	-	-	1.015"
FITS SHAFT	1/2" x 1" to 7/8" x 1"	5/16"	17/32"	5/8" to 1"
ITEM # (K) WIRE DIA.	PREFIX-2109 .243" (See also page 112-113)			
(K) WIRE DIA. (A) LENGTH				
(A) LENGTH EYE DIA.	5.000" (5) 1.229"			
	1.229" 1-1/8" to 1-1/2"			
FITS SHAFT				
images are appro	oximate actual size.			


BOX 232 • MINNEAPOLIS, KS • 67467

SALES@HUYETT.COM • FAX 785-392-2845

BRIDGE - IMPERIAL

HUYETT.COM • 785-392-3017








HUYETT.COM • 785-392-3017

BRIDGE - IMPERIAL



Images are approximate actual size.

